




FISCAL YEAR 2019-DOING BUSINESS WITH TXDOT

Presented by Gail Eileen Morea, P.E. PEPS HOU Metro Procurement Service Director



August 14, 2018








HEADS UP! YOUR VEHICLE IS NOT A PHONE BOOTH! DON'T TEXT AND TALK WHILE DRIVING!

Safety Never Stops!

1 PEPS Leadership	4-5
2 Fiscal Year 2018 Procurement Status	6-7
3 Fiscal Year 2019 Procurement Needs	8-11
4 Key Initiatives	12-21
5 PEPS Tips and Changes	22-25
6 Points of Contact	26
7 Upcoming 2 nd Annual PEPS Conference	27-28

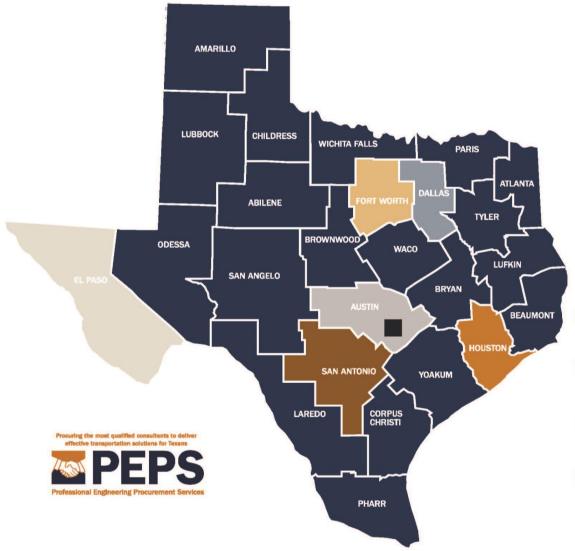




PEPS LEADERSHIP

What's New?????

PEPS Service Centers Across the State



PEPS Centers

PEPS Division Director Martin L. Rodin, P.E. 512.416.2037 Martin.Rodin@txdot.gov

Deputy Division Director Lucio Vasquez, P.E. 512.416.2039 Lucio.Vasquez@txdot.gov

Business Operations Center

Roy Gonzales 512.416.2034 Roy.Gonzales@txdot.gov

Center of Excellence Dan Neal, P.E. 512.416.2667 Dan.Neal@txdot.gov

Invoice Center

Tira Dobrozensky 512.486.5227 Tira.Dobrozensky@txdot.gov

Austin Service Center Charles Davidson, P.E. 512.832.7315 Charles.Davidson@txdot.gov

Dallas Service Center Joseph Jancuska, P.E. 214.320.6187 Joseph Jancuska@txdot.gov

El Paso Service Center Efrain Esparza, P.E. 915.790.4313 Efrain.Esparza@txdot.gov

Fort Worth Service Center Norma Glasscock, P.E. 817.370.3675 Norma.Glasscock@txdot.gov Houston Service Center Gail Morea, P.E. 713.802.5795 Gail.Morea@txdot.gov

San Antonio Service Center Larry H. Wenger, P.E. 210.615.5971 Larry.Wenger@txdot.gov

Service Center for Divisions Kori Rodriguez, P.E. 512.416.2268 Kori.Rodriguez@txdot.gov

Central Service Center Jaime A. Vela, P.E. 512.416.2007 or 956.712.7730 Jaime.A.Vela@txdot.gov





FISCAL YEAR 2018 PROCUREMENT STATUS

Houston District



FY18 Waves Selected Prime Firms to-date

Prime Firms

Top five firms as of 6/11/2018:	# of Contracts	Amount
1. HDR ENGINEERING, INC.	8	\$56,316,883
2. HNTB CORPORATION	8	\$46,335,876
3. ATKINS NORTH AMERICA, INC.	3	\$35,000,000
4. BROWN & GAY ENGINEERS, INC.	7	\$32,650,000
5. CP&Y, INC.	5	\$29,740,000
A total of 31 HUB/DBE firms received 38 cc	ontracts	
Two new HUB/DBE prime firms		

- 1. GLOBAL CIVIL SOLUTIONS LLC
- 2. TRAF-IQ, INC.
- No new prime firms.

As of 6/11/2018, 162 contracts have been awarded totaling \$884,734,932.





FISCAL YEAR 2019 PROCUREMENT NEEDS



Houston District

- State-wide Plan was approved by the Steering Committee in June.
- At that point in time:
 - 76 procurements (W1-24, W2-22, W3-17, W4-13)
 - 273 contracts
 - Approximately \$1.54B
- FY 2019 Projected Procurement Plan is posted!
- Remember Procurement Plan is a living document.
- Postings will be updated every Wednesday

State-wide FY 2019 Disciplines by Wave

Sum of Total Procurement Amount (\$)	Col	umn Labels						
Row Labels		1	1		2	3	3	4
Architecture					\$	2,400,000		
Bridge Inspection	\$	100,000,000						
Bridge On/Off Replacement	\$	25,000,000			\$	20,000,000	\$	3,000,000
Construction, Engineering, Inspection (CEI)	\$	82,600,000	\$	83,220,000	\$	40,000,000	\$	33,000,000
Engineering					\$	5,000,000	\$	7,000,000
GEC/PMC	\$	92,000,000	\$	13,000,000	\$	84,000,000		
Geotechnical							\$	2,000,000
Hydraulic			\$	4,000,000				
Materials Engineering	\$	3,000,000						
Planning	\$	8,000,000	\$	5,000,000	\$	3,000,000		
Plans, Specifications and Estimates (PS&E)	\$	39,700,000	\$	69,600,000	\$	105,900,000	\$	115,000,000
Procurement Engineering	\$	25,000,000						
Schematic / Environmental	\$	12,000,000	\$	41,000,000	\$	56,000,000	\$	40,000,000
Schematic/Environmental/PS&E	\$	40,000,000						
Survey			\$	18,000,000	\$	12,000,000	\$	10,000,000
Traffic Engineering	\$	45,000,000	\$	6,000,000	\$	4,000,000		
Utility Engineering			\$	27,000,000				
Value Engineering	\$	6,000,000						
Geotechnical (Complex)			\$	30,000,000				
Bridge Design					\$	50,000,000		
Roadway Design					\$	50,000,000		
Signing, Pavement Markings, and Signalization					\$	30,000,000		
Traffic Control (Complex)					\$	30,000,000		
Drainage							\$	20,000,000
Schematic/Environmental							\$	28,000,000
Grand Total	\$	478,300,000	\$	306,820,000	\$	492,300,000	\$	258,000,000

Draft Fiscal Year 2019 Procurement Plan for Houston District

DRAFT FY 2019 Procurement Plan -SUBJECT TO CHANGE

Wave Calendar: Wave 1 - Nov 18 to Jun 19, Wave 2 - Feb 19 to Aug 19, Wave 3 - May 19 to Nov 19, Wave 4 - Aug 19 to Mar 20

Wave	Discipline of Procurement	PEPS Service Center	Procurement Contact	Selection Process	District or Division Managing Contract	Description of Procurement and Project Limits, if applicable	Project Location (County, District, statewide)	SD or ID	Funding Type (State or Federal)	CSJ (required for SD contracts)	Number of contracts	Contract Information
-	Construction, Engineering, Inspection (CEI)	Houston	Gail Morea	Federal with Interview			Houston District	SD	Federal	0500-04-105	1	6/4/18: Request added by Lucio Ortiz, the Director of Construction and Jamal Elahi, the Galveston Area Engineer.
1	GEC/PMC	Houston	Gail Morea	Federal with Interview		Develop Hempstead Tollway and Grand Parkway Segment B, SH 35, I-610 Express Lanes as potential Design-Build Projects	Houston District	SD	Federal		1	Needs approved BCM from Mr. Hale. Proposed contract term is 6 years.
2	Plans, Specifications and Estimates (PS&E)	Houston	Gail Morea			PLACEHOLDER services for various roadway widening projects throughout Houston District	Houston District	ID	State		5	PLACEHOLDER FOR AN UNIDENTIFIED PROCUREMENT
2	GEC/PMC	Houston	Gail Morea	Federal with Interview			Harris County, Houston District	SD	Federal	0598-01-092	1	Needs approved BCM from Mr. Hale. Most of the proposed contract value would be split evenly between TXDOT and the CDA Developer. Proposed contract term is five years.
	Construction, Engineering, Inspection (CEI)	Houston	Gail Morea	Federal with Interview	Houston	Owner Verification Testing and Inspection for the NHHIP Segment 3 Design- Build Project	Harris County	SD	Federal	0500-03-601	1	8 year contract.
3	GEC/PMC	Houston	Gail Morea	Federal with Interview				SD	Federal	0500-03-601	2	Needs approved BCM from Mr. Hale. Proposed 8 year contract





KEY INITIATIVES

Five Year Budget Projections



Launch of the Five Year Budget Projection Workbook

The PEPS Houston Service Center has taken the lead...

Effective July 30, 2018, all executed WA's processed by the PEPS Houston Service Center THAT ARE IN NEED OF FUNDS SPANNING MORE THAN ONE FISCAL YEAR will require a completed Budget Project Workbook.

After work authorization execution, the contract specialist will route the workbook to the TxDOT PM for them to complete along with assistance from the Consultant PM.

WA's <u>executed prior to July 30, 2018</u> will be handled on a case by case basis over the next several months.

Purpose: Spread the budget by FC and CSJ in accordance with the Consultant's projections and not our contract specialists.

- Why???? Fiscal Year Encumbrances have been severely OVERSTATED.
- What is meant by the word overstated? There is a gap between what was programmed in both PS-CAMS and PeopleSoft vs. what is actually spent.
- Other Service Centers have been trained but it is up to their Service Center Manager as to whether they will implement this workbook.

Click on PM Projection Instructions Tab

Follow the Yellow Brick Road only

PM PROJECTION INPUT SHEET

1 Populate the top portion of the sheet.

Project Manager Name:	Input by TxDOT PM / Consultant	Tx DOT PM Name
District:	Input by TxDOT PM / Consultant	Drop down menu
DD:	autopopulates	auto populates based on the District selected
ERP DEPT NO:	Input by TxDOT PM / Consultant	Your supervisor's 6 digit Unit number in PeopleSoft
PRIME CONTRACT NAME:	Input by TxDOT PM / Consultant	PRIME Firm Name
LEGACY Contract Number:	Input by TxDOT PM / Consultant	Input of Legacy Contract number (ex: 12-7IDP5005, 36-IDP5009, 12-7SDP5342, 12-748P5005), Located upper right corner of signature page or Exhibit D.
Work Authorization:	Input by TxDOT PM / Consultant	Select from 1 thru 25. Above 25, please contact your PEPS Contract Specialist. Located upper right corner of signature page.
Supplemental Work Authorization:	Input by TxDOT PM / Consultant	Select from 1 thru 25. Above 25, please contact your PEPS Contract Specialist. Located upper right corner of signature page.
Supplemental Agreement:	Input by TxDOT PM / Consultant	Select from 1 thru 25. Above 25, please contact your PEPS Contract Specialist. Located upper right corner of signature page.
PeopleSoft Contract Number:	Input by TxDOT PM / Consultant	Input PeopleSoft Contract number (located in upper right corner of signature page, randomly generated by PeopleSoft at inception of contract).
Purchase Order (PO) ID Number:	Input by TxDOT PM / Consultant	Input PO ID Number located upper right corner of signature page.
WA / SWA Start Date:	Input by TxDOT PM / Consultant	Input start date of the executed document (date of execution)
WA / SWA Termination Date:	Input by TxDOT PM / Consultant	Input termination date of the executed document
Description	autopopulates	autopopulates base on PS Function code input by PEPS Contract Specialist.
YR 1 - Fiscal Year	Input by TxDOT PM / Consultant	Fiscal Year billing projections based on function code breakout by CSJ. Do not surpass termination date of the document.
YR 2 - Fiscal Year	Input by TxDOT PM / Consultant	Fiscal Year billing projections based on function code breakout by CSJ.
YR 3 - Fiscal Year	Input by TxDOT PM / Consultant	Fiscal Year billing projections based on function code breakout by CSJ.
YR 4 - Fiscal Year	Input by TxDOT PM / Consultant	Fiscal Year billing projections based on function code breakout by CSJ.
YR 5 - Flacal Year	Input by TXDOT PM7 Consultant	Fiscal Year billing projections based on function code breakout by CSJ.

2 TxDOT PM / Consultant will need to input areas highlighted in yellow.

3 The budget should be spread over ONLY the fiscal years of the work authorization.

NOTE: * Cell G17 will change to GREEN if all projection values tie to the maximum amount payable. If it does not match, the cell will turn RED

Click on PM Projection Input Sheet

 ~)	
Project Manager Name:	
District:	HOUSTON
DD:	12
ERP DEPT NO: (6 digits)	

PRIME NAME:	
LEGACY Contract Number:	
Work Authorization:	N/A
Supplemental Work Authorization:	N/A

CSJ #1:		WA I SWA Start Date:
C \$J #2:		WA / SWA Termination Date:
C SJ #3:		
C SJ #4:		VA / SVA Amount Payable: S -
C SJ #5:		WA / SWA Sum Check: \$ -
C SJ #6:		
C SJ #7:		
C SJ #8:		
C SJ #9:		Auto Confirmation red turns
CSJ #10:		to green. No Data entry
CSJ #11:		required
C SJ #12:		

PeopleSoft Contract Number:	
PO ID Number:	

***The budget should be projected ONLY over the fiscal years of the work authorization.

	CSJ #1:		YR 1 - Fiscal Year	YR 2 - Fiscal Year	YR 3 - Fiscal Year	YR 4 - Fiscal Year	YR 5 - Fiscal Year	
1			#VALUE!	#VALUE!	#VALUE!	#VALUE!	#VALUE!	
Function Codes:	Description	Total Amount	#WALUE!	#VALUE!	#WALUE!	#VALUE!	#VALUE!	Sum check Total
-	-	s -	s -	s -	s -	s -	s -	s -
-	-	s -	s -	s -	s -	s -	s -	s -
-	-	s -	s -	s -	s -	s -	s -	s -
-	-	s -	s -	s -	s -	s -	s -	s -
-	-	s -	s -	s -	s -	s -	s -	s -
-	-	s -	s -	s -	s -	s -	s -	s -
-	-	s -	s -	s -	s -	s -	s -	s -
-	-	s -	s -	s -	s -	s -	s -	s -
	-	s -	s -	s -	s -	s -	s -	s -
-	-	s -	ş -	s -	s -	s -	s -	s -
	Total	\$ -	\$ -	s -	\$-	\$ -	\$-	s -

Sample Exhibit D- Fee Schedule Summary

Prime Provider: Prime Highway: ACEC Limits: Statewide			bit D: Fee Sche ayment: Specifi				Le	PeopleSoft C	No. 12-71DP5555 Intract No. 7777 PO ID No. 88888
CSJ: 1006-01-074 CSJ: 1006-02-010	CRITIC	AL SHEET IS	THE SUM	MARY SHE	ET OF WA			Work Au	thorization No. 1
		Su	mary of Fees						
1. CSJ: 1006-01-074									
Work Description	Cost	Prime	Seb 1	Seb 2	Seb 3	Sub 4	Sub 5	Seb 6	Total
	Labor	\$379,994,18	\$0.00	\$17,518.58	\$0.00	\$0.00	00.0 2	\$0.00	\$397,512.76
FC 110 - ROUTE AND DESIGN STUDIES	Expenses	00.02	\$0.00	\$54.50	\$0.00	\$0.00	\$0.00	\$0.00	\$54.50
FC 10 - ROOTE AND DESIGN STODIES	Subtotal FC								
	110	\$379,994.18	\$0.00	\$17,573.08	\$0.00	\$0.00	\$0.00	\$0.00	\$397,567.26
	Labor	\$226,710.07	\$65,061.72	\$0.00	\$64,919.76	\$30,662.00	\$0.00	\$0.00	\$387,353.55
	Expenses	\$0.00	\$3,179.78	\$0.00	\$5,075.50	\$26,743.35	\$0.00	\$0.00	\$34,999.23
PUBLIC INVOLVEMENT	Subtotal FC								
	120	\$226,710.07	\$68,241.50	\$0.00	\$69,995.26	\$57,405.95	\$0.00	\$0.00	\$422,352.78
	Labor	\$47,364.11	\$6,416.52	\$987.27	\$5,870.80	\$2,496.00	\$0.00	\$0.00	\$63,734.70
FC 145 - PROJECT MANAGEMENT	Expenses	\$12,111.45	\$0.00	\$0.00	\$0.00	\$0.00	\$0.00	\$0.00	\$12,111.45
	Subtotal FC								
	145	\$60,075.56	\$6,416.52	\$987.27	\$5,870.80	\$2,496.00	\$0.00	\$0.00	\$75,846.15
	Labor	\$3,788.04	\$0.00	\$0.00	\$0.00	\$0.00	\$12,321.77	\$55,381.70	\$71,491.51
FC 150 - ROADWAY DESIGN	Expenses	\$0.00	\$0.00	\$0.00	\$0.00	\$0.00	\$20,297.25	\$19,360.00	\$33,657.25
TC D0 - NONDWAT DESIGN	Subtotal FC								
	150	\$3,788.04	\$0.00	\$0.00	\$0.00	\$0.00	\$32,619.02	\$74,741.70	\$111,148.76
Total		\$670,567.85	\$74,658.02	\$18,560.35	\$75,866.06	\$59,901.95	\$32,619.02	\$74,741.70	\$1,006,914.95
2. CSJ: 1006-02-009									
Work Description	Cost	Prime	Sub 1	Sub 2	Sub 3	Sub 4	Sub 5	Sub 6	Total
	Labor	\$383,708.51	\$0.00	\$17,518.58	\$0.00	\$0.00	\$0.00	\$0.00	\$401,227.03
FC 110 - ROUTE AND DESIGN STUDIES	Expenses	\$0.00	\$0.00	\$54.50	\$0.00	\$0.00	\$0.00	\$0.00	\$54.50
	Subtotal FC	\$383,708.51	\$0.00	\$17,573.08	\$0.00	\$0.00	\$0.00	\$0.00	\$401,281.59
	Labor	\$230,430.55	\$65,377.27	\$0.00	\$65,715.20	\$32,080.00	\$0.00	\$0.00	\$393,603.02
FC 120 - SOCIAL, ECONOMIC AND ENVIRONMENTAL STUDIES AND	Expenses	\$0.00	\$3,728.78	\$0.00	\$5,545.50	\$30,743.95	\$0.00	\$0.00	\$40,018.23
PUBLIC INVOLVEMENT	Subtotal FC	4000 400 FF	ACO 400 05		474 050 70	ACO 000 0F			****
	120	\$230,430.55	\$69,106.05	\$0.00	\$71,260.70	\$62,823.95	\$0.00	\$0.00	\$433,621.25
	Labor	\$47,364.11	\$6,416.52	\$987.27	\$6,633.31	\$2,496.00	\$0.00	\$0.00	\$64,497.21
FC 145 - PROJECT MANAGEMENT	Expenses	\$19,487.95	\$0.00	\$0.00	\$0.00	\$0.00	\$0.00	\$0.00	\$19,487.95
	Subtotal FC	ACT 450 00		4007 07	** ***	40 406 60	*** ***	*** ***	400 00F 45
	145	\$67,452.06	\$6,416.52	\$987.27	\$6,633.31	\$2,496.00	\$0.00	\$0.00	\$83,985.16
	Labor	\$4,021.37	\$0.00	\$0.00	\$0.00	\$0.00	\$12,362.22	\$55,381.70	\$71,765.29
FC 150 - ROADWAY DESIGN	Expenses	\$0.00	\$0.00	\$0.00	\$0.00	\$0.00	\$20,297.25	\$360.00	\$20,657.25
	Subtotal FC	** 001.07	***			*** ***	400 650 43	455 744 70	****
Total	150	\$4,021.37 \$685,612.49	\$0.00 \$75,522.57	\$0.00 \$18,560.35	\$0.00 \$77,894.01	\$0.00 \$65,319.95	\$32,659.47	\$55,741.70 \$55,741.70	\$92,422.54 \$1,011,310.54

Sample PM Projection Input Sheet Filled out

Five (5) Year	Project	ion Sheet
---------	--------	---------	-----------

Project Manager Name:	David Atkins
District:	HOUSTON
DD:	12
ERP DEPT NO: (6 digits)	120048

PRIME NAME:	Prime
LEGACY Contract Number:	12-7IDP5555
Work Authorization:	03
Supplemental Work Authorization:	N/A

CSJ #1:	1006-01-074
CSJ #2:	1006-02-010
CSJ #3:	
CSJ #4:	
CSJ #5:	
CSJ #6:	
CSJ #7:	
CSJ #8:	
CSJ #9:	
CSJ #10:	
CSJ #11:	
CSJ #12:	

WA / SWA Start Date:	8/9/2018
WA / SWA Termination Date:	10/31/2019

WA / SWA Amount Payable:	\$ 2,018,225.49
WA / SWA Sum Check:	\$ 2,018,225.49

PeopleSoft Contract Number:	7777
PO ID Number:	888888

Sample PM Projection Input Sheet Filled out



Blackout due to WA termination date

	CSJ #1:	1006-01-074									
			۱	YR 1 - Fiscal Year	YB	3 2 - Fiscal Year	YR 3 - Fiscal Year	YR 4 - Fiscal Year	YR 5 - Fiscal Year		
				2018		2019	2020	2021	2022		
Function Codes:	Description	 Total Amount		(Sept 2017 - Aug 2018)	15	Sept 2016 - A n g 2019]	(Sept 2019 - Aug 2020)	(Sept 2020 - Ang 2021)	(Sept 2021 - Aug 2022)	Sum	check Total
102	Feasibility Studies	\$ 397,567.26	\$	15,000.00	\$	360,000.00	\$ 22,567.26			\$	397,567.26
120	Social/Econ/Environ Studies	\$ 422,352.78	\$	10,000.00	\$	390,000.00	\$ 22,352.78			\$	422,352.78
145	Managing Contracted / Donated PE	\$ 75,846.15	\$	5,000.00	\$	65,000.00	\$ 5,846.15			\$	75,846.15
160(150)	Roadway Design - Survey	\$ 111,148.76	\$	10,000.00	\$	100,000.00	\$ 1,148.76			\$	111,148.76
		\$	\$		\$		\$.			\$	
	-	\$	\$		\$		\$ -			\$	-
		\$ -	\$	-	\$		\$ -			\$	
		\$	\$	-	\$		\$.			\$	
		\$	\$	-	\$	-	\$.			\$	
		\$ -	\$	-	\$	-	\$-			\$	
	Total	\$ 1,006,914.95	\$	40,000.00	\$	915,000.00	\$ 51,914.95	\$ -	\$ -	\$	1,006,914.95

	CSJ #2:	1006-02-010							_		
			Y	'R 1 - Fiscal Year	YF	8 2 - Fiscal Year	YR 3 - Fiscal Year	YR 4 - Fiscal Year	YR 5 - Fiscal Year		
				2018		2019	2020	2021	2022		
Function Codes:	Description	Total Amount	4	(Sept 2017 - A n g 2016]	6	Sept 2016 - A n g 2019]	(Sept 2019 - Aug 2020)	(Sept 2020 - Ang 2021)	(Sept 2021 - Aug 2022)	Sum	check Total
102	Feasibility Studies	\$ 401,281.59	\$	5,000.00	\$	385,000.00	\$ 11,281.59			\$	401,281.59
120	Social/Econ/Environ Studies	\$ 433,621.25	\$	5,000.00	\$	400,000.00	\$ 28,621.25			\$	433,621.25
145	Managing Contracted / Donated PE	\$ 83,985.16	\$	2,000.00	\$	78,000.00	\$ 3,985.16			\$	83,985.16
160(150)	Roadway Design - Survey	\$ 92,422.54	\$	10,000.00	\$	75,000.00	\$ 7,422.54			\$	92,422.54
-	-	\$ -	\$		*	-	\$-			\$	-
-		\$ -	\$		\$	-	\$-			\$	-
-		\$ -	\$		\$	-	\$-			\$	-
-		\$	\$		\$	-	\$-			\$	
-		\$	\$		\$	-	\$-			\$	-
		\$	\$		\$		\$-			\$	-
	Total	\$ 1,011,310.54	\$	22,000.00	\$	938,000.00	\$ 51,310.54	\$ -	\$ -	\$	1,011,310.54

Commercially Useful Function for DBE Compliance



- It is the provider's obligation to ensure that each Disadvantaged Business Enterprise (DBE) sub-provider performing services on a federal assisted contract performs a Commercially Useful Function (CUF).
- If a DBE sub-provider is decertified for size (e.g. graduates) after contract execution, the DBE sub-provider will be counted towards TxDOT's goal (49 CFR Part 26.87) till contract termination.
- All monthly progress reports for HUB/DBE expenditures are to be entered into the TxDOT electronic reporting system (PS-CAMS) thru the provider portal.
- The provider shall receive credit toward the DBE goal based on actual payments to the DBE who is shown to be performing a CUF.
- If a second tier provider to the DBE sub-provider is used, the second tier provider must also be a <u>DBE</u> and can't perform more than <u>70 %</u> of the work.
- A minimum of one (1) CUF review is required for each DBE provider (applies to a DBE prime provider), and each DBE sub-provider that is performing services on the contract, as indicated in Attachment H, Exhibit H-1 of the contract.

Texas Administrative Code

TITLE 43 TRANSPORTATION

PART 1 TEXAS DEPARTMENT OF TRANSPORTATION

CHAPTER 9 CONTRACT AND GRANT MANAGEMENT

SUBCHAPTER J DISADVANTAGED BUSINESS ENTERPRISE (DBE) PROGRAM

RULE §

9.232 Commercially Useful Function

a) A DBE is considered to perform a commercially useful function (CUF) if the DBE is responsible for:

(1) the performance of the work subject to the contract and for the execution of its responsibilities by actually **performing, managing, and supervising** the work involved;

For more information on the TAC for CUF, click on the following link:

RULE §9.232 Commercially Useful Function





PEPS TIPS & CHANGES????

New ID Contracts



Recent Tips and Changes that were implemented.....

CHANGES:

- Invoices have been transitioned from the Service Centers to the PEPS Invoice Center which is a clearing house for <u>all</u> professional services and surveying services invoices.
- Project Manager title has been dropped for the Sub-Providers.
- Support Manager title has been introduced for the Sub-Providers
- Proposed PS&E Sub-Discipline ID Contracts for Fiscal Year 2019

TIPS:

- Remember Global Name Changes must be in place before processing invoices.
- June 30, 2018 was last day to submit for AQ re-evaluations. Still having problems with stragglers. 41 firms didn't meet that deadline. Wave 4 will post towards the end of August.
- Sign the most current version of HSP (use link on external web-site to access)

New ID Contracts

PEPS Division will develop/procure six ID contract disciplines that have traditionally been procured as elements in PS&E ID contracts. The addition of these disciplines provides:

- (1) flexibility to Districts needing discrete elements of work to be outsourced on an inhouse designed project
- (2) more discipline specific procurement opportunities.
- (3) Potential for HUB/DBE to enter into contracts as primes.

PEPS Division recommends the following stand -alone ID discipline specific contracts:

- Bridge Design
- Roadway Design
- Complex Geotechnical (includes pavement design, retaining walls, and misc. structures)
- Complex Traffic Control (control plans, detours, sequence of construction, temp. signals, erosion control, and illumination)
- Drainage
- Signing, Pavement Markings, and Signalization

PEPS proposes to procure these new discipline ID contracts during FY 2019:

Proposed Disciplines	No. Contracts	Contract Amount	Total
Bridge Design	10	\$5,000,000	\$50,000,000
Roadway Design	10	\$5,000,000	\$50,000,000
Complex Geotechnical	10	\$3,000,000	\$30,000,000
Complex Traffic Control	10	\$3,000,000	\$30,000,000
Drainage	10	\$2,000,000	\$20,000,000
Signing, Pavement Markings, and Signalization	10	\$3,000,000	\$30,000,000
Total			\$210,000,000

Project Related Information	 District Engineers District Director of Transportation Planning and Development (TP&D) District Design Engineers Division Directors Directors of Construction
Procurement Related Information	 PEPS Service Center Managers (SCMs) Pre-RFQ meetings and workshops PEPS Center of Excellence PEPS Business Operations Center PEPS Procurement Engineers

REMEMBER ONCE THE CST MEMBERS HAVE BEEN IDENTIFIED YOU CAN NO LONGER MEET WITH THEM!



Make sure you register for the event!!!!

https://events.tti.tamu.edu/conferences-and-events/

PEPS Division 2nd Annual Conference November 27-28, 2018 AT&T Hotel & Conference Center **1900 University Avenue** Austin, Texas

Questions?





Gail Eileen Morea, P.E. | PEPS Houston Metro Service Center Director 7600 Washington Avenue, Houston, TX Email<u>: Gail.Morea@txdot.gov</u> Office: (713) 802-5795